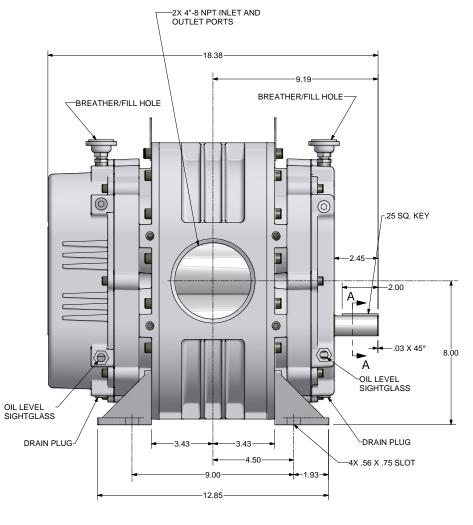
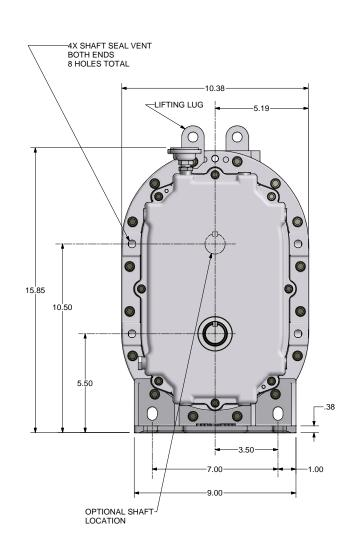
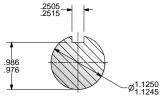
| REVISION HISTORY | | ZONE | REV | DESCRIPTION | DATE | DWN | CHK | A | RELEASED PER ECN 1040966 | |

C.Emery Nelson, Inc.

7631 Commerce Street, Hamel, MN 55340 Ph: 763/420-3844 Fax: 763/420-2542







SECTION A-A SCALE 2:1

ALL ROTATIONS AND PORT LOCATIONS WHEN FACING SHAFT END

CONSTRUCTION	ROTATION	DISCHARGE PORT
VERTICAL BOTTOM	CLOCK WISE (CW)	LEFT SIDE
VERTICAL BOTTOM	COUNTERCLOCKWISE (CCW)	RIGHT SIDE
VERTICAL TOP	CLOCKWISE ₄ (CW)	RIGHT SIDE,
VERTICAL TOP	COUNTERCLOCKWISE (CCW)	LEFT SIDE

ISH OF CHAMFERS AND FILLETS TO CONFORM TO JOHEST AD JACENT AREA. FFACE ROUGHNESS MAXIMUM PER ASME B46.1. L THREAD DEPTHS ARE MINIMUM.	COMPOSITIVE. THE REFORMATION CONTAINED BY THE DOCUMENT IS THE PROPRETY OF CARDINGE ROBERT, INC. IT SON'T OF RINGLE DISCLOSURE POSSESSION OF THE INFORMATION DOSE NOT CONVEY ANY ROLFT TO LOAN, SELL OR DISCLOSE THE INFORMATION, INVANITIONIZED BEPRODUCTION OR USE OF THE INFORMATION IS PROHETIVED. THIS DOCUMENT IS TO BE RETURNED TO CARDINER DENVER, INC. UPON THE COMPLETION OF THE PURPOSE FOR WHICH IT SIL DANSE OR UPON REQUEST.		
NLESS OTHERWISE SPECIFIED MENSIONS ARE IN INCHES	DIMENSIONING AND TOLERANCING PER ASME Y14.5M-1994 THREADS PER ASME B1.1 GAGING SYSTEM 21 U.O.S., ANSI B1.20.1 & B1.20.3		
DL. ON DECIMALS: .X = ±.05 OL. ON DECIMALS: .XX = ±.02	Gardner		ENG. REF: _A
OL. ON DECIMALS: XXX = ± AS SPECIFIED OL. ON ANGLES: ± 0°-30′ 2	Gardner Denver Inc.	OUTLINE-BARE	UNIT
THIRD ANGLE PROJECTION	Quincy, IL. DWN BY RRB 5/15/2008	SIZE ENGR. APPROVAL DWG.NO.	2GAE800 A
	CKD BY RNS 5/15/2008	scale 3/4	sselly &